

DESICCANT HEATED PURGE & HEATED BLOWER DRYERS | 150-3,000 SCFM

## XCHP & XCHB Series

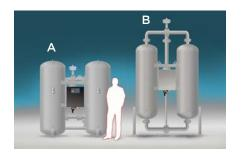


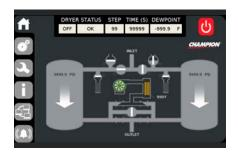
## X Series: NeXt-Generation Champion Air Treatment

#### HEATED DESICCANT AIR DRYERS

#### Designed for Reliability

One look tells you that these dryers are like no others—extremely low silhouette, manifolds and valves within an arm's reach of the operator, and readily accessible fill and drain ports are just a few of the differences apparent on the outside. Both externally and internally, each model combines innovative engineering and technically advanced, highly durable components to provide easy installation, operation, maintenance, and simply the most reliable desiccant dryers available.







#### Low Profile Design

Our easy access design (A) places key maintenance points at operator level for faster servicing and less downtime than competitive units (B). The low profile design also allows upright shipment and facilitates installation.

#### State-of-the-Art Controller

The advanced microprocessor controller maintains dryer performance at optimum levels. It constantly monitors dryer functions and provides an alert when maintenance is required so downtime is minimal.

#### Easy to Maintain High-Performance Valves

With manifolds angled toward the center at the operator level, the valves are easily accessed for maintenance.



#### Benefits of Desiccant Dryers

All of our desiccant dryers are designed with energy efficiency, reliability, productivity and safety in mind:

- Engineered for low pressure drop through valve selection, tower size and filter design.
- Optional Energy Management System (EMS) reduces purge consumption while maintaining a constant dew point, monitors the dew point and extends the dryer cycle to greatly reduce energy costs.
- Large sound attenuating purge mufflers minimize noise and include built-in relief valves to enhance safety.
- Low profile (A) places valves at operator's level and provides ready access to fill and drain ports, increasing operator safety and ease of maintenance.
- Pre-filter and after-filter (B) protect desiccant and downstream air from oil contamination and particulates to help improve air quality, increasing productivity.
- Easy-to-replace stainless steel desiccant screens (C) prevent contamination of the downstream air system and are easily removed for cleaning, keeping downtime to a minimum.
- High-efficiency heater (D) and/or blower controlled by outlet regeneration temperature that shuts off to save electrical power once desiccant has been thoroughly regenerated (available with EMS on heated dryers).





D

## **Desiccant Dryer Controls**

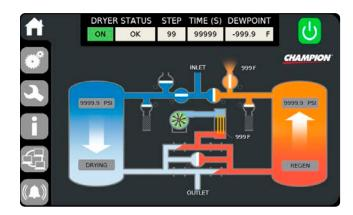
Champion desiccant dryer models XCHP and XCHB are supplied with advanced digital electronic multi-function controllers as standard equipment. This is the dryer's command center.

The advanced digital controller is programmed to execute all valve switching functions, as well as to completely monitor dryer operations. Further, it is MODBUS compatible permitting connection to MODBUS-capable networks and making some remarkable enhanced dryer operating functions.



#### **XCHP**

- Backlit LCD display for viewing critical dryer parameters in all lighting conditions
- Integrated keypad, providing user with access to all internal functions and selectable displays
- Schematic depiction of dryer offering visual indication of current operating status
- Remote alarm contact
- Failure code storage
- Multiple displays, from "Dryer On/Off Control" to "Regeneration Sequence Status"



#### **XCHB**

- 7" color touchscreen display for simplified viewing of critical dryer parameters
- Provides user with access to all internal functions, selectable displays and maintenance indicators
- Real-time schematic offering visual indication of current operating status
- IOT-ready with I/O expansion capability for customization
- Full alarm and shut down code storage
- Multiple displays, from "Dryer On/Off Control" to "Regeneration Sequence Status"

# The XCHP & XCHB Series provide reliable performance

to meet your operation demands.



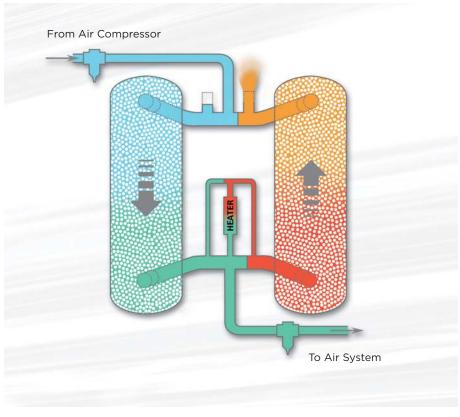
## Selecting a Desiccant Dryer

Each Champion desiccant dryer incorporates high-strength desiccant and durable, easily maintained valves for **unsurpassed reliability**, **performance and customer value**.

Heated and heated blower technologies use twin desiccant towers and strategically positioned valves to dry the compressed air. Whether using a heated or heated blower dryer, the compressed air produced is thoroughly dried as it is directed through the on-line desiccant-filled tower of the dryer. As the desiccant in this tower adsorbs moisture from the air, the desiccant in the dryer's off-line tower is purged of moisture and readied for use. The basic difference in the two technologies is the manner in which the moisture is desorbed from the desiccant, also known as regeneration.

#### Heated

These dryers operate similarly to heatless dryers, with a big exception. Dried air diverted from the air system is first passed through a high-efficiency external heater before entering the off-line tower to regenerate the desiccant. Since this heated air can hold considerably more moisture than unheated air, only about half the amount of dried compressed air is needed for regeneration. Although the addition of the heater and associated components raises the initial capital investment for a heated dryer, less diverted compressed air means lower operating costs.



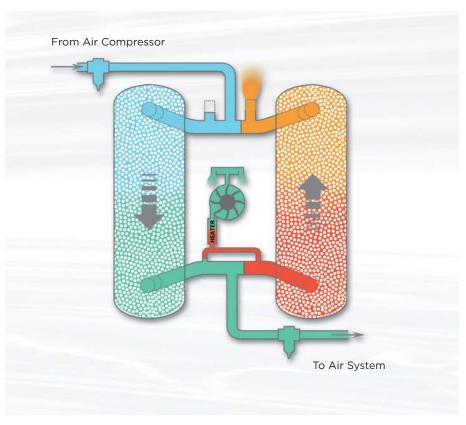
#### **XCHP Heated Desiccant Dryer**

Heated dryers offer a compromise between operating efficiency and capital investment.



## So, how do you select the right desiccant dryer technology?

That depends on the variables, such as system demand, compressed air capacity, air quality requirements and applicable life cycle costs that are unique to your compressed air system.



#### **XCHB Heated Blower Desiccant Dryer**

Heated blower dryers offer the lowest operating cost.

#### Heated Blower

This type of dryer does not divert dried compressed air from the air system to remove moisture from the desiccant in the off-line tower. Rather, it employs its own high performance centrifugal blower to direct ambient air through a heater and then through the off-line tower. There, the stream of heated air regenerates the desiccant. Heated blower technology requires the highest initial capital investment, but with no or little diversion of compressed air from the system for regeneration, it offers significantly lower operating costs than the other two desiccant dryer technologies.

### XCHP & XCHB

## **Heated Desiccant Dryers**

The Champion XCHP and XCHB dryers use high-performance ball or butterfly valves for switching and purge operations. These non-lubricated valves are designed specifically for high temperature applications and feature stainless steel internals as well as filled PTFE seats and include double-acting pneumatic actuators.

Both XCHP heated and XCHB heated blower models provide the reliability and safety features of heatless dryers, with increased energy efficiency. These features include heatless back-up mode in the event of a heater or blower malfunction and an innovative solid-state relay heater control to extend valve and heater life. NEMA 4 electrical enclosures are standard and include an advanced multi-function digital controller.

CHAMPION

#### XCHP HEATED DESICCANT DRYERS

incorporate an external heater to heat dry purge air. This allows XCHP dryers to divert significantly less dry air from the air system for regenerating desiccant than is required by heatless dryers.

Available in sizes ranging from 150 scfm (4.2 nm $^3$ /min.) to 3,000 scfm (84.9 mm $^3$ /min.), XCHP dryers deliver -40°F (-40°C) pressure dew point air for critical applications.



#### XCHB HEATED BLOWER DESICCANT DRYERS

are equipped with dedicated durable centrifugal blowers to provide purge air for regeneration, eliminating the need to divert dry compressed air from the air system. Instead, the blower directs ambient air through an external heater and then through the off-line tower to regenerate the desiccant. This means more compressed air is available for critical downstream applications.

Available in sizes from 150 scfm (4.2  $\text{nm}^3/\text{min.}$ ) to 3,000 scfm (84.9  $\text{mm}^3/\text{min.}$ ), XCHB dryers deliver -40°C (-40°F) pressure dew point air.

## Specifications

#### XCHP 150-3,000 SCFM

| MODEL    | CAPACITY<br>-40°C DEW POINT |         | HEATER | IN/OUT<br>CONNEC-<br>TION | C- DIMENSIONS<br>H x W x D |                       | WEIGHT |       |
|----------|-----------------------------|---------|--------|---------------------------|----------------------------|-----------------------|--------|-------|
|          | SCFM                        | NM³/MIN | KW     | IN                        | INCHES                     | ММ                    | LB     | KG    |
| XCHP150  | 150                         | 4.2     | 2.0    | 1 NPT                     | 66.0 × 44.5 × 32.0         | 1,676 × 1,130 × 813   | 758    | 344   |
| XCHP200  | 200                         | 5.7     | 3.0    | 1½ NPT                    | 67.0 × 48.5 × 32.0         | 1,702 × 1,232 × 813   | 913    | 414   |
| XCHP250  | 250                         | 7.1     | 3.0    | 1½ NPT                    | 68.0 × 52.5 × 35.0         | 1,727 × 1,334 × 889   | 1,119  | 508   |
| XCHP300  | 300                         | 8.5     | 3.0    | 1½ NPT                    | 68.0 × 52.5 × 35.0         | 1,727 × 1,334 × 889   | 1,191  | 540   |
| XCHP400  | 400                         | 11.3    | 4.5    | 2 NPT                     | 82.0 × 56.5 × 34.0         | 2,083 × 1,435 × 864   | 1,539  | 698   |
| XCHP500  | 500                         | 14.2    | 4.5    | 2 NPT                     | 82.0 × 56.5 × 34.0         | 2,083 × 1,435 × 864   | 1,707  | 774   |
| XCHP600  | 600                         | 17.0    | 6.0    | 3 NPT                     | 86.0 × 64.0 × 47.0         | 2,184 × 1,626 × 1,194 | 2,369  | 1,075 |
| XCHP800  | 800                         | 22.7    | 9.0    | 3 NPT                     | 86.0 × 64.0 × 47.0         | 2,184 × 1,626 × 1,194 | 2,681  | 1,216 |
| XCHP1000 | 1,000                       | 28.3    | 9.0    | 3 NPT                     | 80.0 × 78.5 × 48.0         | 2,032 × 1,994 × 1,219 | 3,043  | 1,380 |
| XCHP1200 | 1,200                       | 34.0    | 12.0   | 3 NPT                     | 80.0 × 78.5 × 48.0         | 2,032 × 1,994 × 1,219 | 3,285  | 1,490 |
| XCHP1500 | 1,500                       | 42.5    | 15.0   | 3 NPT                     | 92.0 × 84.0 × 55.0         | 2,337 × 2,134 × 1,397 | 4,480  | 2,032 |
| XCHP1800 | 1,800                       | 51.0    | 18.0   | 4 FLG                     | 92.0 × 84.0 × 60.0         | 2,337 × 2,134 × 1,524 | 4,956  | 2,248 |
| XCHP2100 | 2,100                       | 59.5    | 18.0   | 4 FLG                     | 92.0 × 84.0 × 60.0         | 2,337 × 2,134 × 1,524 | 5,350  | 2,427 |
| XCHP3000 | 3,000                       | 84.9    | 30.0   | 4 FLG                     | 100.0 × 96.0 × 73.0        | 2,540 × 2,438 × 1,854 | 7,750  | 3,515 |

#### XCHB 150-3,000 SCFM

| MODEL    | CAPACITY<br>-40°C DEW POINT |         | HEATER | BLOWER |      | IN/OUT<br>CONNEC-<br>TION | DIMENSIONS<br>H × W × D |                       | WEIGHT |       |
|----------|-----------------------------|---------|--------|--------|------|---------------------------|-------------------------|-----------------------|--------|-------|
|          | SCFM                        | NM³/MIN | KW     | HP     | KW   | IN                        | INCHES                  | ММ                    | LB     | KG    |
| XCHB150  | 150                         | 4.2     | 3.0    | 1.0    | 0.75 | 1 NPTF                    | 66.0 × 45.0 × 33.0      | 1,676 × 1,143 × 840   | 874    | 396   |
| XCHB200  | 200                         | 5.7     | 4.5    | 1.5    | 1.10 | 1½ NPTF                   | 67.0 × 49.0 × 37.0      | 1,702 × 1,245 × 940   | 1,136  | 515   |
| XCHB250  | 250                         | 7.1     | 6.0    | 1.5    | 1.1  | 1½ NPTF                   | 68.0 × 53.0 × 38.0      | 1,727 × 1,350 × 970   | 1,379  | 626   |
| XCHB300  | 300                         | 8.5     | 6.0    | 1.5    | 1.1  | 1½ NPTF                   | 68.0 × 53.0 × 38.0      | 1,727 × 1,350 × 970   | 1,477  | 670   |
| XCHB400  | 400                         | 11.3    | 9.0    | 2.1    | 1.6  | 2 NPTF                    | 83.0 × 57.0 × 48.0      | 2,108 × 1,450 × 1,220 | 1,897  | 860   |
| XCHB500  | 500                         | 14.2    | 12.0   | 2.1    | 1.6  | 2 NPTF                    | 83.0 × 57.0 × 48.0      | 2,108 × 1,450 × 1,220 | 2,111  | 958   |
| XCHB600  | 600                         | 17.0    | 12.0   | 2.7    | 2.0  | 3 NPTF                    | 88.0 × 64.0 × 59.0      | 2,235 × 1,620 × 1,500 | 2,804  | 1,272 |
| XCHB800  | 800                         | 22.7    | 18.0   | 5.4    | 4.0  | 3 NPTF                    | 88.0 × 64.0 × 59.0      | 2,235 × 1,620 × 1,500 | 3,198  | 1,451 |
| XCHB1000 | 1,000                       | 28.3    | 24.0   | 9.8    | 7.3  | 3 NPTF                    | 80.0 × 78.0 × 59.0      | 2,032 × 1,980 × 1,500 | 3,767  | 1,709 |
| XCHB1200 | 1,200                       | 34.0    | 24.0   | 9.8    | 7.3  | 3 NPTF                    | 80.0 × 78.0 × 59.0      | 2,032 × 1,980 × 1,500 | 4,091  | 1,856 |
| XCHB1500 | 1,500                       | 42.5    | 30.0   | 13.3   | 9.9  | 3 NPTF                    | 92.0 × 98.0 × 65.0      | 2,337 × 2,490 × 1,650 | 5,515  | 2,502 |
| XCHB1800 | 1,800                       | 51.0    | 36.0   | 13.3   | 9.9  | 4 FLG                     | 92.0 × 98.0 × 68.0      | 2,337 × 2,490 × 1,730 | 6,113  | 2,773 |
| XCHB2100 | 2,100                       | 59.5    | 45.0   | 15.0   | 11.2 | 4 FLG                     | 92.0 × 98.0 × 67.0      | 2,337 × 2,490 × 1,700 | 6,911  | 3,135 |
| XCHB2700 | 2,700                       | 76.5    | 55.0   | 15.0   | 11.2 | 6 FLG                     | 100.0 × 120.0 × 78.0    | 2,540 × 3,050 × 1,980 | 5,017  | 2,276 |
| XCHB3000 | 3,000                       | 84.9    | 60.0   | 20.0   | 14.9 | 6 FLG                     | 100.0 × 120.0 × 78.0    | 2,540 × 3,050 × 1,980 | 5,504  | 2,496 |

Performance data per ISO 7183: Compressed Air Dryers—Specifications and Testing Maximum working pressure is 10.3 bar g (150 psig). Desiccant is factory installed on all models except XCHP 3000 and XCHB 2700-3000. Dimensions and weights are approximate.
\*Dryer weight shown does not include desiccant on XCHP 3000 and XCHB 2700-3000, desiccant shipped separately.

## Sales & Service Distributors Across America

#### An Extensive Network

Your sales, service and technical support needs will be handled quickly and easily by our extensive network of Champion factory-trained, authorized local distributors. Maintaining and adequately servicing your compressor has never been easier.

Over 1,100 Champion distributors ready to provide solutions to all your compressed air needs

To find a distributor visit: www.championpneumatic.com



Champion is committed to delivering superior products built with the exceptional standards you expect.



1301 North Euclid Avenue Princeton, IL 61356 www.ChampionPneumatic.com







©2023 Gardner Denver, Inc. Printed in U.S.A. CA-XCHP-XCHB 2nd Ed. 11/23

